

Title



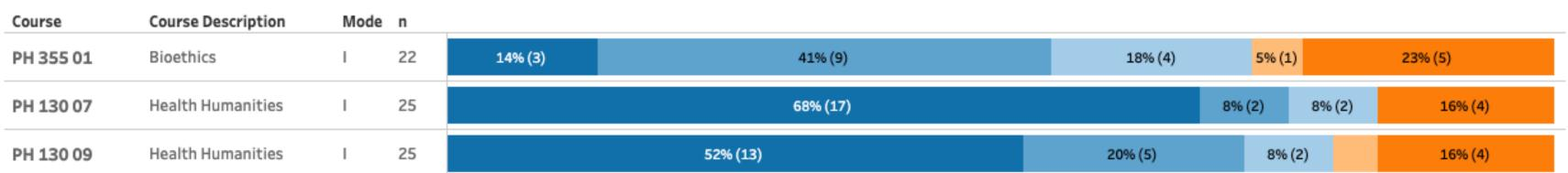


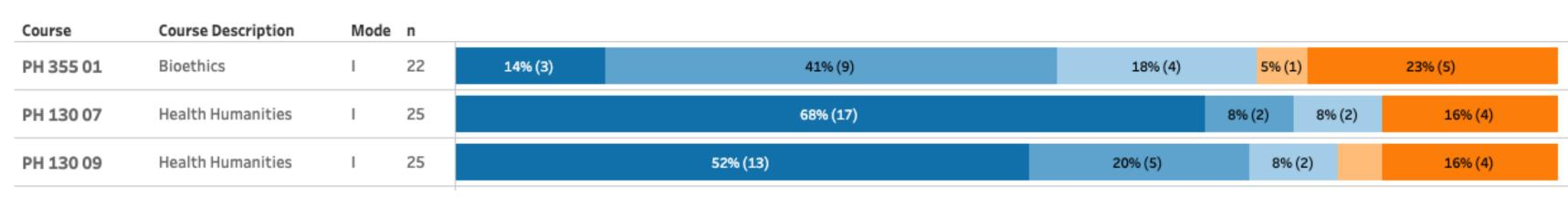
**AVERAGE TIME TO DEGREE** 

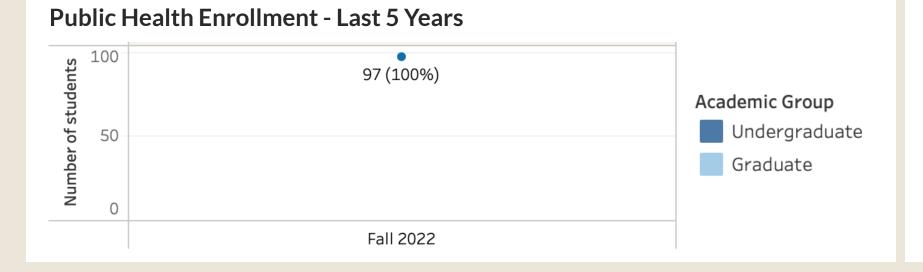
URM Frosh (F): 0 URM Transfer (T): 0

Grades DFWU A B C CR

## Non-passing Rates in Highest Enrolled Courses AY 22-23







For more information, check out Pioneer Insights.

- Graduation rates are calculated on incoming Fall cohorts.\*
- Program Enrollment
- Degree Data
- Course Outcomes (DFW Rates)
- Equity Course Outcomes

Pioneer Insights: data.csueastbay.edu

